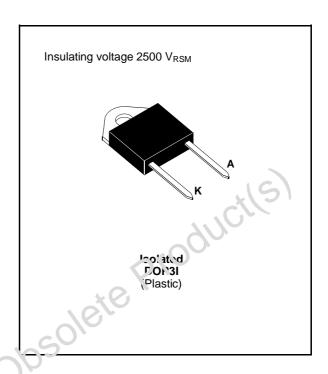


BYT 30PI-1000

FAST RECOVERY RECTIFIER DIODE

- VERY HIGH REVERSE VOLTAGE CAPABILITY
- VERY LOW REVERSE RECOVERY TIME
- VERY LOW SWITCHING LOSSES
- LOW NOISE TURN-OFF SWITCHING
- INSULATED: Capacitance 15pF



SUITABLE APPLICATIONS

- FREE WHEELING DIODE IN CONVERTERS AND MOTOR CONTROL CIRCUITS
- RECTIFIER IN S.M.P.S.

ABSOLUTE MAXIMUM RATINGS (limiting values)

Symbol	Parame.?r	Value	Unit	
V_{RRM}	Repetitive Peak Reverse Voltage	1000	V	
V_{RSM}	Non Repetitive Peak Reverse Voltage	1000	V	
I _{FRM}	Repetive Peak To ward Current	375	Α	
I _{F (RMS)}	RMS Forv and Current	70	Α	
I _{F (AV)}	A) erage Forward Current $T_c = 50^{\circ}\text{C}$ $\delta = 0.5$		30	А
I _{F{ M}	Surge non Repetitive Forward Current $t_p = 10 ms$ Sinusoidal		200	А
Р	Power Dissipation	T _c = 50°C	60	W
T _{stg}	Storage and Junction Temperature Range	- 40 to +150	°C	

THERMAL RESISTANCE

ĺ	Symbol	Parameter	Value	Unit
	R _{th (j - c)}	Junction-case	1.6	°C/W

October 1999 - Ed: 2A 1/5

ELECTRICAL CHARACTERISTICS

STATIC CHARACTERISTICS

Synbol		Min.	Тур.	Max.	Unit	
I _R	T _j = 25°C	$V_R = V_{RRM}$			100	μΑ
	$T_j = 100$ °C				5	mA
V _F	T _j = 25°C	I _F = 30A			1.9	V
	$T_j = 100^{\circ}C$				1.8	

RECOVERY CHARACTERISTICS

Symbol	Test Conditions					Тур.	Max.	Unit
t _{rr}	T _j = 25°C	I _F = 1A	$di_F/dt = -15A/\mu s$	$V_R = 30V$			165	ns
		I _F = 0.5A	I _R = 1A	$I_{rr} = 0.25A$			70	

TURN-OFF SWITCHING CHARACTERISTICS (Without Series Inductance)

Symbol	Test Conditions			Тур.	Max.	Unit
t _{IRM}	di _F /dt = - 120A/μs	V _{CC} = 200 V I _F = 30A			200	ns
	$di_F/dt = -240A/\mu s$	$L_p \le 0.05 \mu H$ $T_j = 100^{\circ} C$ See figure 11		120		
I _{RM}	$di_F/dt = -120A/\mu s$				19.5	Α
	$di_F/dt = -240A/\mu s$			22		

TURN-OFF OVERVOLTAGE COEFFICIENT (With Series Inductance)

Symbol	Test Conditions			Min.	Тур.	Max.	Unit
$C = \frac{V_{RP}}{V_{CC}}$	$T_j = 100^{\circ}C$ $di_F/dt = -30A/\mu s$	V_{CC} = 200V L_p = 5 μ H	$I_F = I_{F (AV)}$ See figure 12			4.5	

To evaluate the conduction losses use the following equations:

 $V_F = 1.47 + 0.010 I_F$ $P = 1.47 \times I_{F(AV)} + 0.010 I_{F^2(RMS)}$

Figure 1. Low frequency power losses versus average current

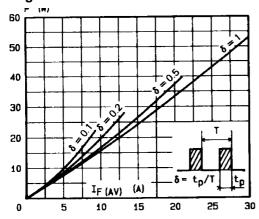


Figure 2. Peak current versus form factor

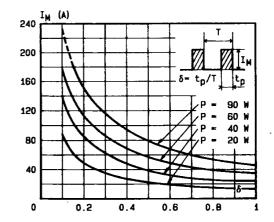


Figure 3. Non repetitive peak surge current versus overload duration

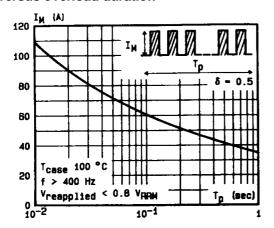


Figure 4. Thermal impedance versus pulse width

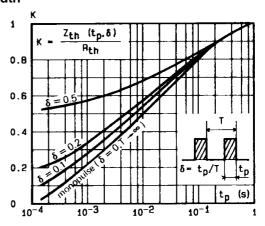


Figure 5. Voltage drop versus forward current

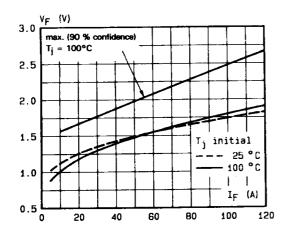


Figure 6. Recovery charge versus di_F/d_{t-}

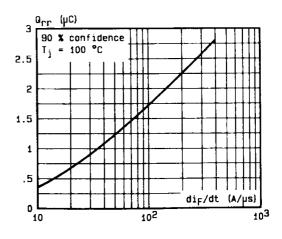


Figure 7. Recovery time versus di_F/d_t-

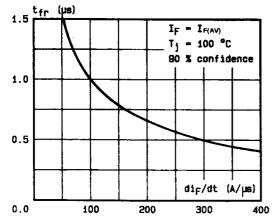


Figure 8. Peak reverse current versus dir/dt-

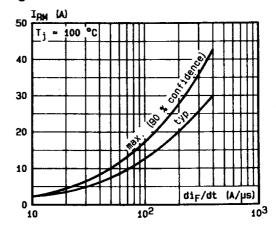


Figure 9. Peak forward voltage versus di_F/d_{t-}

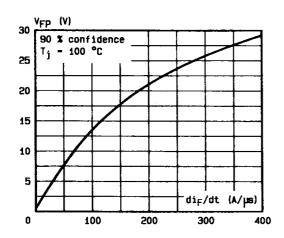


Figure 10. Dynamic parameters versus junction temperature.

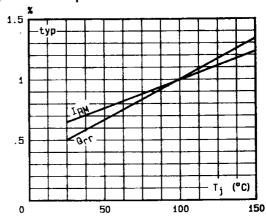


Figure 11. Turn-off switching characteristics (without series inductance).

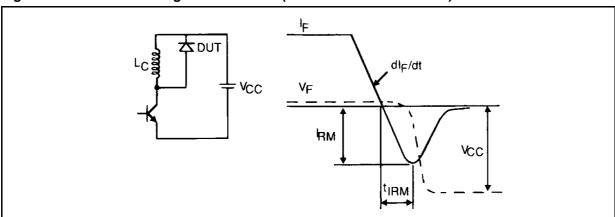
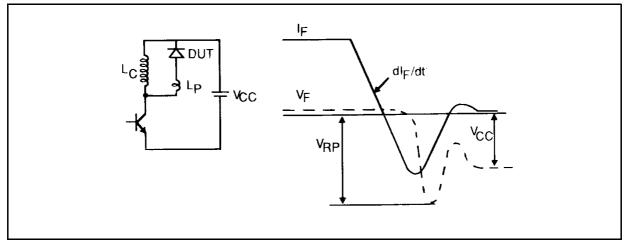
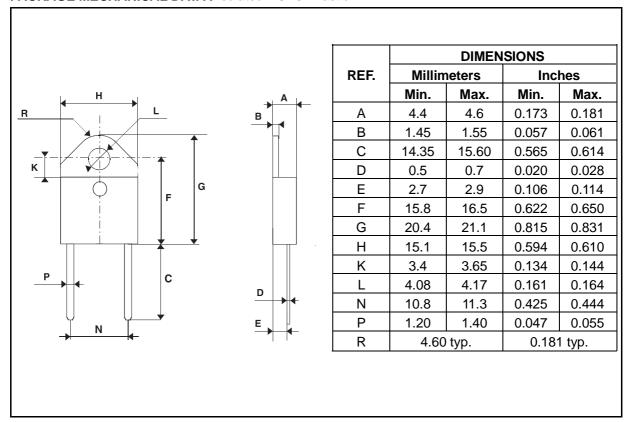


Figure 12. Turn-off switching characteristics (with series inductance)



4/5

PACKAGE MECHANICAL DATA: Isolated DOP3I Plastic



Cooling method: by conduction (method C) Marking: type number Weight: 18.84g Recommended torque value: 250cm. N Maximum torque value: 310cm. N

Information furnished is believed to be accurate and reliable. However, STMicroelectronics assumes no responsibility for the consequences of use of such information nor for any infringement of patents or other rights of third parties which may result from its use. No license is granted by implication or otherwise under any patent or patent rights of STMicroelectronics. Specifications mentioned in this publication are subject to change without notice. This publication supersed so and replaces all information previously supplied.

STMicroelectronics products are not authorized for use as critical components in life support devices or systems without express written approval of STMicroelectronics.

The ST logo is a registered trademark of STMicroelectronics

© 1999 STMicroelectronics - Printed in Italy - All rights reserved.

STMicroelectronics GROUP OF COMPANIES

Australia - Brazil - China - Finland - France - Germany - Hong Kong - India - Italy - Japan - Malaysia Malta - Morocco - Singapore - Spain - Sweden - Switzerland - United Kingdom - U.S.A.

http://www.st.com

