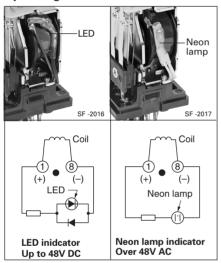
# General purpose relays HH22, 23, 24

#### ■ Description

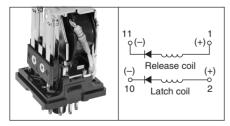
These high quality general purpose relays are suitable for multi-pole switching and, although economically priced, are dependable and sturdily constructed. They are available with coil voltages 24–130V DC and 24–240V AC with continuous current ratings of either 4 or 6 Amps. Standard contact buttons are silver. Contact arrangements are 2PDT, 3PDT and SPDT+2NO+1NC. Relays are enclosed in a polycarbonate dust cover with octal type 8 or 11 pin plugs.

# ■ Versions Operating status indicator



These relays can be supplied with a visual operating indicator which greatly simplifies troubleshooting in all types of electrical control equipment.

#### **Dual coil magnetically held**



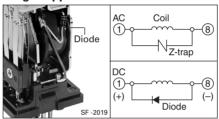
A momentary pulse to one of two coils results in the contacts being firmly held in one of two positions without further flow of current.

This gives this class of relays a good memory stability since it will retain a permanent latch position despite a loss of power.

Coil ratings are 24–220V AC and 24–110V DC.




#### Surge suppression



We can supply the relays with surge suppression device.

These relays can be applied for AC and DC operation.

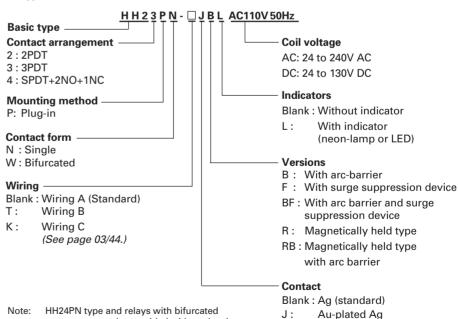
#### **Arc-barrier**



The HH23PN-B is provided with arcbarriers which gives it protection from excessive loads.

It can safely be used on polarized circuits and even small motor loads.

#### **■** Type number nomenclature



#### **■** Ordering information

Specify the following:

1. Ordering code or type number

contacts cannot be provided with arc barrier.

## Industrial Control Relays General purpose relays HH22, 23, 24

#### ■ Versions (Plug-in mounting)

#### Relays

Classification		Contact form		Wiring diagrar	n A	Wiring diagran	n B	Wiring diagram C	
		a.ra.rgomo.		Туре	Ordering code	Туре	Ordering code	Туре	Ordering code
Standard	Without LED	Single Bifurcated	2PDT 3PDT 2NO+1NC+SPDT 2PDT 3PDT 2NO+1NC+SPDT	HH22PN HH23PN HH24PN HH22PW HH23PW HH24PW	RC2CP-■ RC3CP-■ RC4MP-■ RC2CPW-■ RC3CPW-■ RC4MPW-■	HH22PN-T HH23PN-T - HH22PW-T HH23PW-T	RC2CPT-■ RC3CPT-■ RC2CPWT-■ RC3CPWT-■	HH22PN-K HH23PN-K - HH22PW-K HH23PW-K	RC3CPK-■
	With LED	Single Bifurcated	2PDT 3PDT 2NO+1NC+SPDT 2PDT 3PDT 2NO+1NC+SPDT	HH22PN-L HH23PN-L HH24PN-L HH22PW-L HH23PW-L HH24PW-L	RC2CPL-■ RC3CPL-■ RC4MPL-■ RC2CPWL-■ RC3CPWL-■ RC4MPWL-■	HH22PN-TL HH23PN-TL - HH22PW-TL HH23PW-TL	RC2CPTL- RC3CPTL- RC2CPWTL- RC3CPWTL-	HH22PN-KL HH23PN-KL - HH22PW-KL HH23PW-KL	RC3CPKL-■
With surge suppression device	Without LED	Single Bifurcated	2PDT 3PDT 2NO+1NC+SPDT 2PDT 3PDT 2NO+1NC+SPDT	HH22PN-F HH23PN-F HH24PN-F HH22PW-F HH23PW-F HH24PW-F	RC2CPF-■ RC3CPF-■ RC4MPF-■ RC2CPWF-■ RC3CPWF-■ RC4MPWF-■	HH22PN-TF HH23PN-TF - HH22PW-TF HH23PW-TF	RC2CPTF-■ RC3CPTF-■ RC2CPWTF-■ RC3CPWTF-■	HH22PN-KF HH23PN-KF - HH22PW-KF HH23PW-KF	RC3CPKF-■
	With LED	Single Bifurcated	2PDT 3PDT 2NO+1NC+SPDT 2PDT 3PDT 2NO+1NC+SPDT	HH22PN-FL HH23PN-FL HH24PN-FL HH22PW-FL HH23PW-FL HH24PW-FL	RC2CPG-■ RC3CPG-■ RC4MPG-■ RC2CPWG-■ RC3CPWG-■ RC4MPWG-■	HH22PN-TFL HH23PN-TFL - HH22PW-TFL HH23PW-TFL	RC2CPTG-■ RC3CPTG-■ RC2CPWTG-■ RC3CPWTG-■	HH22PN-KFL HH23PN-KFL - HH22PW-KFL HH23PW-KFL	RC3CPKG-■
With arc barrier	Without LED	Single Bifurcated	2PDT 3PDT 2PDT	(HH22PN HH23PN-B (HH22PW	RC2CP-■) RC3CPB-■ RC2CPW-■)	(HH22PN-T HH23PN-TB (HH22PW-T	RC2CPT-■) RC3CPBT-■ RC2CPWT-■)	(HH22PN-K HH23PN-KB (HH22PW-K	RC3CPBK-■
	With LED	Single Bifurcated	2PDT 3PDT 2PDT	(HH22PN-L HH23PN-BL (HH22PW-L	RC2CPL-■) RC3CPBL-■ RC2CPWL-■)	(HH22PN-TL HH23PN-TBL (HH22PW-TL	RC2CPTL-■) RC3CPBTL-■ RC2CPWTL-■)	(HH22PN-KL HH23PN-KBL (HH22PW-KL	RC3CPBKL-■
With arc barrier and surge	Without LED	Single Bifurcated	2PDT 3PDT 2PDT	(HH22PN-F HH23PN-BF (HH22PW-F	RC2CPF-■) RC3CPBF-■ RC2CPWF-■)	(HH22PN-TF HH23PN-TBF (HH22PW-TF	RC2CPTF-■) RC3CPBTF-■ RC2CPWTF-■)	(HH22PN-KF HH23PN-KBF (HH22PW-KF	RC3CPBKF-■
suppression device	With LED	Single Bifurcated	2PDT 3PDT 2PDT	(HH22PN-FL HH23PN-BFL (HH22PW-FL	RC2CPG-■) RC3CPBG-■ RC2CPWG-■)	(HH22PN-TFL HH23PN-TBFL (HH22PW-TFL	RC2CPTG-■) RC3CPBTG-■ RC2CPWTG-■)	(HH22PN-KFL HH23PN-KBFL (HH22PW-KFL	RC3CPBKG-■
Magnetically held	Without LED	Single Bifurcated	2PDT 1NO+1NC+SPDT 2PDT 1NO+1NC+SPDT	HH22PN-R HH23PN-R HH22PW-R HH23PW-R	RC2CPR-■ RC3MPR-■ RC2CPWR-■ RC3MPWR-■	- - -		- - -	
Magnetically held with arc barrier	Without LED	Single Bifurcated	2PDT 1NO+1NC+SPDT 2PDT	(HH22PN-R HH23PN-RB (HH22PW-R	RC2CPR-■) RC3MPRB-■ RC2CPWR-■)	- - -		- - -	

Notes: • Enter the coil voltage code in the ■ mark.

• Although the type in parenthesis denotes a relay having no arc barriers, it has good insulation performance equal to the relay with arc barriers, as it has enough insulation distance between contacts.

#### Sockets

Description		Туре	Ordering code	Used with
Soldering	8-pin	8GB	RX8G	HH22P
	11-pin	11GB	RX1G	HH23P, 24P
Surface mounting screw terminal	8-pin	TP38S	RX38S0	HH22P
	11-pin	TP311S	RX31S0	HH23P, 24P
Rail mounting, screw terminal	8-pin	TP38X	RX38X0	HH22P
	11-pin	TP311X	RX31X0	HH23P, 24P
Hold-down Spring		FX1B FX1C	RZ1B RZ1C	Front connection Rear connection

#### ■ Operating current and electrical durability

Voltage	Current	(A)	Electrical durability (×1 HH22PN, 23PN, 24PN	0 <sup>3</sup> operations)
	Make	Break	HH22PW, 23PW	
200V AC	15 *1	3 *2	200	100
Ind. load	10	1	600	300
	3	0.3	2400	1200
200V AC	3	3	800	400
Res. load	1	1	3000	1500
24V DC	1 *3	1 *3	600	300
Ind. load	0.3	0.3	3000	1500
100V DC	0.5	0.5	1000	500
Res. load	0.1	0.1	5000	4000
24V DC	3	3	600	300
Res. load	0.5	0.5	5000	3000

Note: Power factor: \*1  $\cos\phi$ =0.7 \*2  $\cos\phi$ =0.3 to 0.4

Time constant: \*3 T=15ms

#### **■** Specifications

Basic type		HH22P	HH23P	HH24P		
Rated thermal current (A)		6	6	4		
Rated insulation voltage		250V				
Pick-up voltage (at 20°C)	AC DC	80% of rated voltage 75% of rated voltage				
Drop-out voltage (at 20°C)	AC DC	30% of rated voltage 10% of rated voltage				
Max. power supply voltage	AC DC	110% of rated voltage 130% of rated voltage				
Operating temperature		-20 to +40°C, avoid icing				
Dielectric strength		2000V AC rms.,1minute betw 2000V AC rms.,1minute betw 1500V AC rms.,1minute betw 2000V AC rms.,1minute betw	een poles een open contacts			
Insulation resistance		100MΩ (500V DC megger)				
Operating time		20ms or less				
Vibration		Mechanical and malfunction	durability: 10 to 55Hz, 0.75mm	double amplitude		
Shock		Malfunction durability: 60m/s Mechanical durability: 500m/s				
Durability	Mechanical Electrical	50 million operations See page 03/42				
Contact resistance Contact material		50m $\Omega$ max. before use Silver–alloy				

#### ■ Coil characteristics

### • AC coil

Rated voltage	Coil voltage code	Rated current (mA)		Coil resistance	Coil color	Power consum	ption (VA)
(V)	coac	50Hz	60Hz	(Ω)		50Hz	60Hz
24 48 100 200 220	AE AF A1 A2 AM	137 69 33 16 15	125 63 30 15 13	53 230 900 3960 4520	Clear Clear Green Yellow Clear	3.3	3

Note: Other voltages between 24V and 240V AC are available.

#### • DC coil

Rated voltage	Code voltage code	Rated current	Coil resistance	Coil color	Power consumption (W)
(V)		(mA)	(Ω)		
24	DE	67	360	Reddish brown	1.6
48	DF	33	1460	Red	
100	D1	16	6260	Blue	
110	DH	16	7570	Clear	

Note: Other voltages between 24V and 130V DC are available.

#### ■ UL and CSA approved

UL file No. E42419 CSA file No. LR20479

#### Relays

	.,-			
Contac	ct	Wiring	Туре	Ordering code
2PDT	Single	Α	HH22PN-UL	RC2CP- <b>■</b> ZU
		C	HH22PN-K-UL	RC2CPK-■ZU
	Bifurcated	Α	HH22PW-UL	RC2CPW-■ZU
		С	HH22PW-K-UL	RC2CPWK-■ZU
3PDT	Single	Α	HH23PN-UL	RC3CP- <b>■</b> ZU
	Single	В	HH23PN-T-UL	RC3CPT- <b>■</b> ZU
	Single	С	HH23PN-K-UL	RC3CPK-■ZU
	Bifurcated	Α	HH23PW-UL	RC3CPW-■ZU
	Bifurcated	В	HH23PW-T-UL	RC3CPWT- <b>■</b> ZU
	Bifurcated	C	HH23PW-K-UL	RC3CPWK-■ZU

Note: Enter the coil voltage code in the ■ mark.

#### Socket

Type	Ordering code	Used with	Туре	Ordering code	Used with
8GB-UL	RX8G-ZU	HH22P	11GB-UL	RX1G-ZU	HH23P

#### Ratings

Туре	Contact ratings						
	Voltage	Single-phase motor (HP)	Resistive load (A)	Inductive load (A)			
HH22P□-UL	120V AC	1/4	6	2			
HH22P□-T-UL	240V AC	1/2	6	_			
HH23P□-UL HH23P□-T-UL	30V DC	_	6	3 (15ms)			
HH23P□-K-UL	120V DC	-	0.5	0.3 (15ms)			

Note: ( ): Time constant

#### ■ Lloyd approved

Type	Ordering code	Voltage	Contact Arrangement	Form	Continuous current (A)	Approved No.
HH22PN HH23PN HH24PN	RX2CP-■ZL RX3CP-■ZL RX4MP-■ZL	6 to 220V AC 50/60Hz 6 to 110V DC	2PDT 3PDT 2NO+1NC+SPDT	Single	6	YKA052811
HH22PN-T HH23PN-T	RX2CPT-■ZL RX3CPT-■ZL		2PDT 3PDT		6	
HH22PW HH23PW HH24PW	RX2CPW-■ZL RX3CPW-■ZL RX4MPW-■ZL		2PDT 3PDT 2NO+1NC+SPDT	Bifurcated	6	
HH22PW-T HH23PW-T	RX2CPWT-■ZL RX3CPWT-■ZL		2PDT 3PDT		6	

Note: Enter the coil voltage code in the ■ mark.

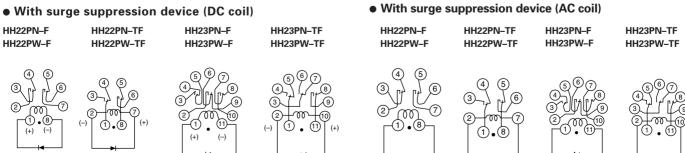
#### **■ Internal wirings**

<ul><li>Standard Wiring A</li></ul>			Wiring B		Wiring C
HH22PN HH22PW	HH23PN HH23PW	HH24PN HH24PW	HH22PN-T HH22PW-T	HH23PN-T HH23PW-T	HH23PN-K HH23PW-K
3 6 9 7 1 8			4 6 3 1 6 2 m 7 1 • 8	(a) (b) (c) (c) (c) (c) (c) (c) (c) (c) (c) (c	

#### With operation indicator

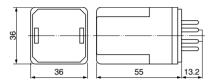
о ороги							
HH22PN-L HH22PW-L		HH22PN-TL HH22PW-TL		HH23PN-L HH23PW-L		HH23PN-TL HH23PW-TL	
100, 200V	24, 48V*	100, 200V	24, 48V*	100, 200V	24, 48V*	100, 200V	24, 48V*
4 5 6 2 m 7 1 · 8 1		(4) (5) (6) (9) (9) (9) (9) (9) (9) (9) (9) (9) (9					

\*Be careful that DC coil terminals have polarity



#### **■** Dimensions, mm

#### Relays

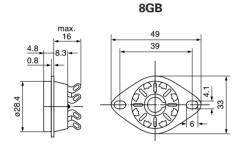


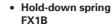
Mass: Approx. 100g

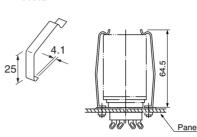
#### **■** Dimensions, mm

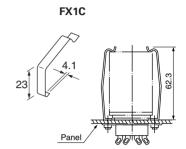
#### Sockets

#### Soldering/8GB, 11GB





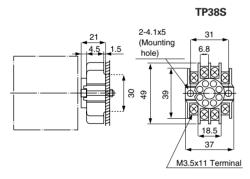




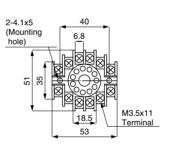
**11GB** 

Panel cutting 49 ø31 Panel 2-ø3.5~ø4.5 55

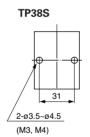
#### Screw terminal/TP38S, TP311S

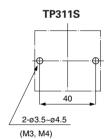


**TP311S** 



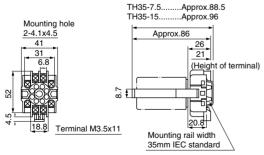
Panel drilling





#### Screw terminal/Rail mounting

#### **TP38X**



Mass (Approx.)

8-pin		11-pin	
8GB	12.5g	11GB	13g
TP38S	33g	TP311S	46g
TP38X	45g	TP311X	59g

**TP311X** 

