

# KBPC40, 50/W SERIES

# **40, 50A HIGH CURRENT BRIDGE RECTIFIER**

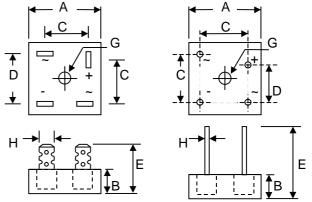
#### **Features**

- **Diffused Junction**
- Low Reverse Leakage Current
- Low Power Loss, High Efficiency
- Electrically Isolated Metal Case for Maximum Heat Dissipation
- Case to Terminal Isolation Voltage 2500V
- UL Recognized File # E157705

### **Mechanical Data**

- Case: Metal Case with Electrically Isolated Epoxy
- Terminals: Plated Leads Solderable per MIL-STD-202, Method 208
- Polarity: Symbols Marked on Case
- Mounting: Through Hole for #10 Screw
- **KBPC** 31.6 grams (approx.) Weight: KBPC-W 28.5 grams (approx.)
  - Marking: Type Number

"W" Suffix Designates Wire Leads No Suffix Designates Faston Terminals



<b>↓ ↓</b> _B <b>↓</b>	<u> </u>
KBPC	KBPC-W

	KBPC		KBPC-W		
Dim	Min	Max	Min	Max	
Α	28.40	28.70	28.40	28.70	
В	10.97	11.23	10.97	11.23	
С	15.70	16.70	17.10	19.10	
D	17.50	18.50	10.90	11.90	
E	22.86	25.40	30.50	_	
G Hole for #10 screw, 5.08Ø Nominal					
Н	6.35 Typical		0.97Ø	1.07Ø	
All Dimension in mm					

#### Maximum Ratings and Electrical Characteristics @TA=25°C unless otherwise specified

Single Phase, half wave, 60Hz, resistive or inductive load. For capacitive load, derate current by 20%.

Characteristics	Symbol	-00/W	-01/W	-02/W	-04/W	-06/W	-08/W	-10/W	Unit
Peak Repetitive Reverse Voltage Working Peak Reverse Voltage DC Blocking Voltage	VRRM VRWM VR	50	100	200	400	600	800	1000	V
RMS Reverse Voltage	VR(RMS)	35	70	140	280	420	560	700	V
Average Rectifier Output Current KBPC40 $@T_C = 55^{\circ}C$ KBPC50	lo				40 50				Α
Non-Repetitive Peak Forward Surge Current 8.3ms single half sine-wave Superimposed on rated load (JEDEC Method)  KBPC50	IFSM				400 400				Α
Forward Voltage Drop KBPC40 $@I_F = 20A$ (per element) KBPC50 $@I_F = 25A$	Vғм				1.2				٧
Peark Reverse Current $@T_C = 25^{\circ}C$ At Rated DC Blocking Voltage $@T_C = 125^{\circ}C$	IRM				10 1.0				μA mA

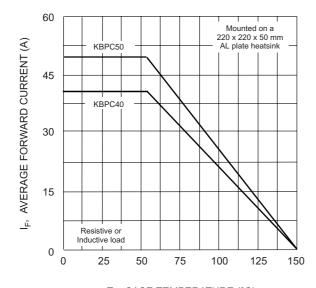
# Maximum Ratings and Electrical Characteristics @T<sub>A</sub>=25°C unless otherwise specified

Typical Junction Capacitance (per element) (Note 1)	Cj	300	pF
Typical Thermal Resistance Junction KBPC40 to Case (per element) (Note 2) KBPC50	R⊕JC	1.5	K/W
RMS Isolation Voltage from Case to Lead	Viso	2500	V
Operating and Storage Temperature Range	Тј, Тѕтс	-65 to +150	°C

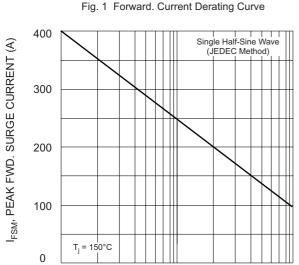
\* Glass passivated forms are available upon request.

Note: 1. Measured at 1.0 MHz and applied reverse voltage of 4.0V D.C.

2. Thermal resistance junction to case mounted on heatsink.



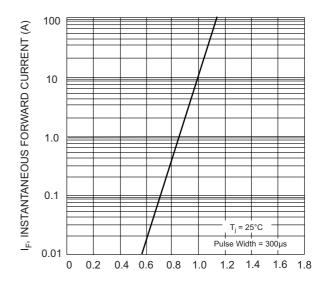
 $T_{\rm C}$ , CASE TEMPERATURE (°C) Fig. 1 Forward. Current Derating Curve



NUMBER OF CYCLES AT 60 Hz Fig. 3 Max Non-Repetitive Surge Current

10

1



V<sub>F</sub>, INSTANTANEOUS FORWARD VOLTAGE (V) Fig. 2 Typical Forward Characteristics (per element)

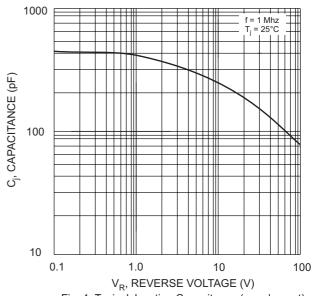
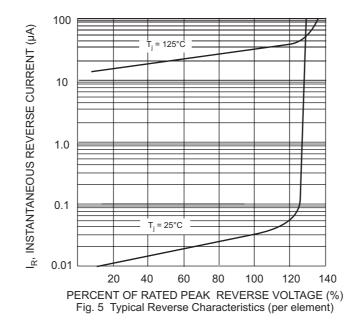


Fig. 4 Typical Junction Capacitance (per element)



100

#### **ORDERING INFORMATION**

Product No.	Package Type	Shipping Quantity
KBPCxx00	Square Bridge	50 Units/Box
KBPCxx00W	Square Bridge	50 Units/Box
KBPCxx01	Square Bridge	50 Units/Box
KBPCxx01W	Square Bridge	50 Units/Box
KBPCxx02	Square Bridge	50 Units/Box
KBPCxx02W	Square Bridge	50 Units/Box
KBPCxx04	Square Bridge	50 Units/Box
KBPCxx04W	Square Bridge	50 Units/Box
KBPCxx06	Square Bridge	50 Units/Box
KBPCxx06W	Square Bridge	50 Units/Box
KBPCxx08	Square Bridge	50 Units/Box
KBPCxx08W	Square Bridge	50 Units/Box
KBPCxx10	Square Bridge	50 Units/Box
KBPCxx10W	Square Bridge	50 Units/Box

Shipping quantity given is for minimum packing quantity only. For minimum order quantity, please consult the Sales Department.

Won-Top Electronics Co., Ltd (WTE) has checked all information carefully and believes it to be correct and accurate. However, WTE cannot assume any responsibility for inaccuracies. Furthermore, this information does not give the purchaser of semiconductor devices any license under patent rights to manufacturer. WTE reserves the right to change any or all information herein without further notice.

**WARNING**: DO NOT USE IN LIFE SUPPORT EQUIPMENT. WTE power semiconductor products are not authorized for use as critical components in life support devices or systems without the express written approval.

Won-Top Electronics Co., Ltd.

No. 44 Yu Kang North 3rd Road, Chine Chen Dist., Kaohsiung, Taiwan

**Phone:** 886-7-822-5408 or 886-7-822-5410

Fax: 886-7-822-5417 Email: sales@wontop.com Internet: http://www.wontop.com



This datasheet has been download from:

www.datasheetcatalog.com

Datasheets for electronics components.