
SK 20 DGD 065 ET



SEMITOP® 3

3-phase bridge rectifier +3-phase bridge inverter

SK 20 DGD 065 ET

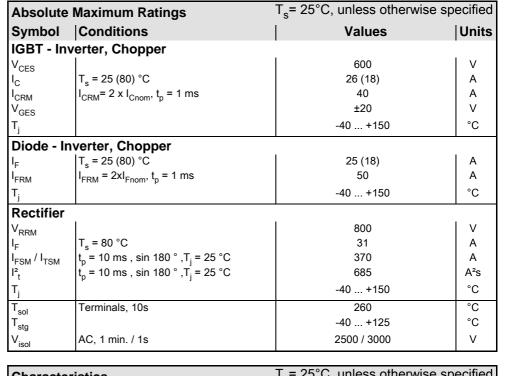
Preliminary Data

Features

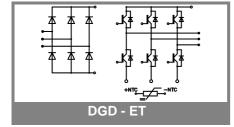
- Compact design
- · One screw mounting
- Heat transfer and isolation through direct copper bonded alumium oxide ceramic (DCB)
- Ultrafast NPT technology IGBT
- CAL Technology FWD
- Integrated NTC temperature sensor

Typical Applications*

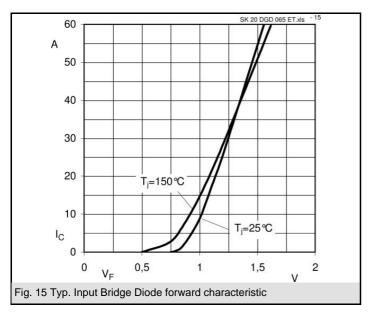
Inverter

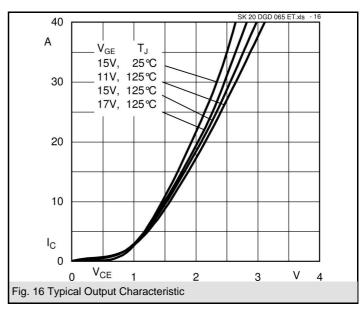


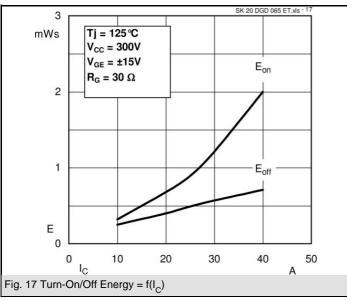
Characteristics		T _s = 25°C	T _s = 25°C, unless otherwise specified			
Symbol	Conditions	min.	typ.	max.	Units	
IGBT - In	verter, Chopper	·			•	
V _{CEsat}	$I_C = 20 \text{ A}, T_i = 25 (125) ^{\circ}\text{C}$		2 (2,2)	2,5	V	
V _{GE(th)}	$V_{GE} = V_{CE}, I_{C} = 0,5 \text{ mA}$	3	4	5	V	
V _{CE(TO)}	T _i = 25 °C (125) °C		1,2 (1,1)	1,3	V	
r _T	T _j = 25 °C (125) °C		40 (55)	60	mΩ	
C _{ies}	$V'_{CE} = V_{GE} = 0 \text{ V, f} = 1 \text{ MHz}$		1,2		nF	
C _{oes}	$V_{CE} = V_{GE} = 0 \text{ V, f} = 1 \text{ MHz}$		-		nF _	
C _{res}	$V_{CE} = V_{GE} = 0 \text{ V, f} = 1 \text{ MHz}$		-		nF	
$R_{th(j-s)}$	per IGBT			1,7	K/W	
$t_{d(on)}$	under following conditions		21		ns	
t _r	$V_{CC} = 300 \text{ V}, V_{GE} = \pm 15 \text{ V}$		28		ns	
t _{d(off)}	$I_C = 20 \text{ A}, T_j = 125 ^{\circ}\text{C}$		170		ns	
t _f	$R_{Gon} = R_{Goff} = 30 \Omega$		20		ns	
E _{on}	inductive load		0,66		mJ	
E _{off}			0,4		mJ	
	nverter, Chopper					
$V_F = V_{EC}$	$I_F = 20 \text{ A}, T_j = 25(125) ^{\circ}\text{C}$		1,6 (1,6)		V	
$V_{(TO)}$	T _j = 25 °C (125) °C		1 (0,9)		V	
r _T	T _j = 25 °C (125) °C		30 (33)		mΩ	
$R_{th(j-s)}$	per diode			1,7	K/W	
I_{RRM}	under following conditions		-		Α	
Q_{rr}	$I_F = A, V_R = V$		-		μC	
E _{rr}	$V_{GE} = 0 \text{ V}, T_j = {^{\circ}C}$				mJ	
	$di_F/dt = - A/\mu s$					
Diode re						
V_{F}	I _F = 15 A, T _j = 25() °C		1,1		V	
$V_{(TO)}$	T _j = 150 °C		0,8		V	
r _T	T _j = 150 °C		15		mΩ	
$R_{th(j-s)}$	per diode			1,7	K/W	
Tempera	tur sensor					
R _{ts}	5 %, T _r = 25 (100) °C		5000(493)		Ω	
Mechanic	cal data	•			•	
w			30		g	
M_s	Mounting torque			2,5	Nm	

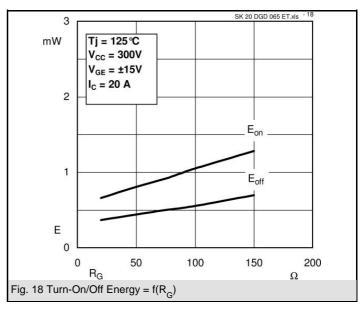


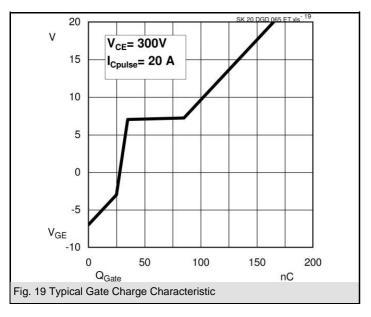
SK 20 DGD 065 ET



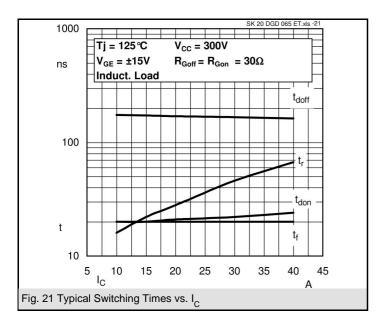


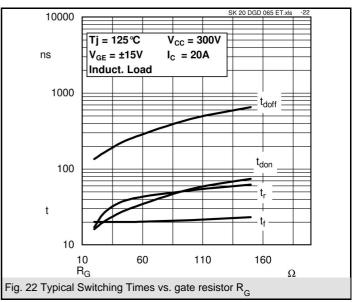


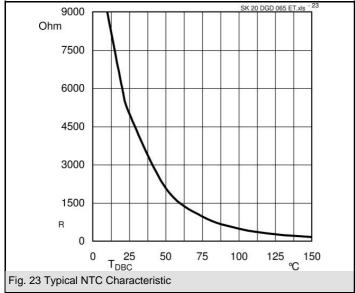


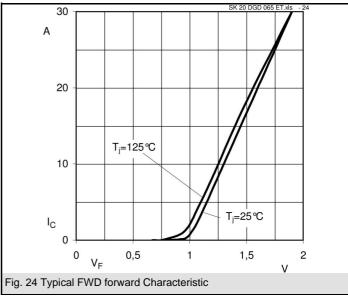


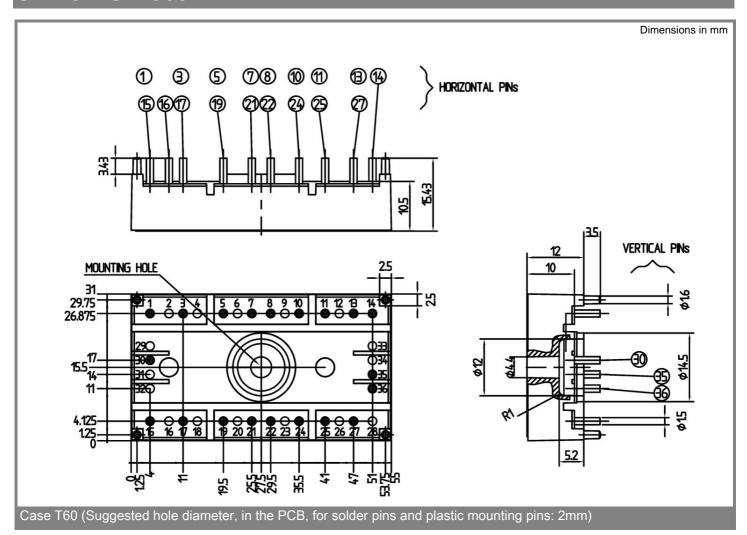
SK 20 DGD 065 ET

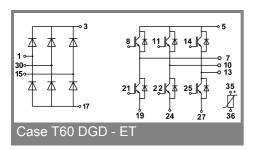












This is an electrostatic discharge sensitive device (ESDS), international standard IEC 60747-1, Chapter IX.

* The specifications of our components may not be considered as an assurance of component characteristics. Components have to be tested for the respective application. Adjustments may be necessary. The use of SEMIKRON products in life support appliances and systems is subject to prior specification and written approval by SEMIKRON. We therefore strongly recommend prior consultation of our personal.

4 05-06-2008 DIL © by SEMIKRON