

MiniSKiiP[®] 3

3-phase bridge inverter

SKiiP 39AC065V2

Features

- Ultrafast NPT IGBTs
- Robust and soft freewheeling diodes in CAL technology
- Highly reliable spring contacts for electrical connections
- UL recognised file no. E63532

Typical Applications*

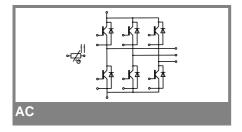
- Inverter up to 30 kVA
- Typical motor power 15 kW

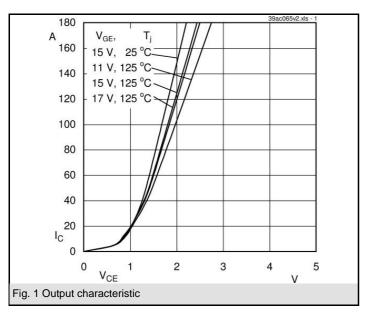
Remarks

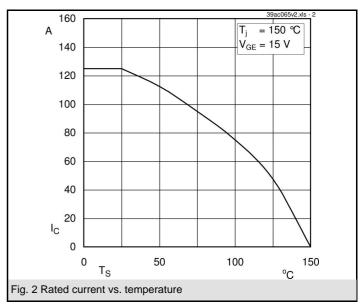
• V_{CEsat} , V_F= chip level value

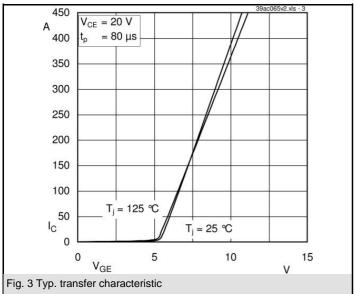
Absolute	Maximum Ratings	T _s = 25 °C, unless otherwise specified						
Symbol	Conditions	Values	Units					
IGBT - Inverter								
V_{CES}		600	V					
I _C	$T_s = 25 (70) ^{\circ}C$ $t_p \le 1 \text{ ms}$	125 (93)	Α					
I _{CRM}	$t_p \le 1 \text{ ms}$	300	Α					
V_{GES}		± 15	V					
T_j		- 40 + 150	°C					
Diode - Inverter								
I _F	T _s = 25 (70) °C	120 (89)	Α					
I _{FRM}	$t_p \le 1 \text{ ms}$	300	Α					
T_j	·	- 40 + 150	°C					
I _{tRMS}	per power terminal (20 A / spring)	160	Α					
T _{stg}	$T_{op} \le T_{stg}$	- 40 + 125	°C					
V _{isol}	AC, 1 min.	2500	V					

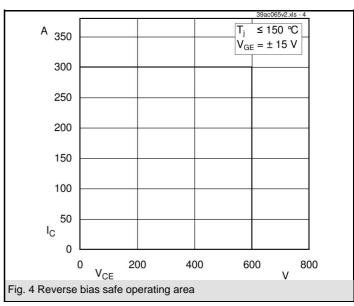
Characteristics		T _s = 25 °C, unless otherwise specified						
Symbol	Conditions	min.	typ.	max.	Units			
IGBT - Inverter								
V _{CEsat}	I _{Cnom} = 150 A, T _i = 25 (125) °C		2 (2,2)	2,5 (2,7)	V			
$V_{GE(th)}$	$V_{GE} = V_{CE}$, $I_C = 3$ mA	3	4	5	V			
V _{CE(TO)}	T _i = 25 (125) °C		1,2 (1,1)	1,3 (1,2)	V			
r _T	$T_{j} = 25 (125) ^{\circ}C$		5,3 (7,3)	8 (10)	mΩ			
C _{ies}	$V_{CE} = 25 \text{ V}, V_{GE} = 0 \text{ V}, f = 1 \text{ MHz}$		9		nF			
C _{oes}	$V_{CE} = 25 \text{ V}, V_{GE} = 0 \text{ V}, f = 1 \text{ MHz}$		1,7		nF			
C _{res}	$V_{CE} = 25 \text{ V}, V_{GE} = 0 \text{ V}, f = 1 \text{ MHz}$		2,1		nF			
$R_{th(j-s)}$	per IGBT		0,4		K/W			
t _{d(on)}	under following conditions		20		ns			
t _r `´	$V_{CC} = 300 \text{ V}, V_{GE} = \pm 15 \text{ V}$		25		ns			
t _{d(off)}	I _{Cnom} = 150 A, T _j = 125 °C		185		ns			
t _f	$R_{Gon} = R_{Goff} = 5,1 \Omega$		15		ns			
E _{on}	inductive load		6,4		mJ			
E _{off}			3,7		mJ			
Diode - Inverter								
$V_F = V_{EC}$	I _{Fnom} = 150 A, T _i = 25 (125) °C		1,7 (1,7)	2,1 (2,1)	V			
V _(TO)	T _i = 25 (125) °C		1 (0,9)	1,1 (1)	V			
r _T	T _i = 25 (125) °C		4,7 (5,3)	6,7 (7,3)	mΩ			
$R_{th(j-s)}$	per diode		0,55		K/W			
I _{RRM}	under following conditions		270		Α			
Q_{rr}	I _{Fnom} = 150 A, V _R = 300 V		18		μC			
E _{rr}	V _{GE} = 0 V, T _i = 125 °C		3,5		mJ			
	di _F /dt = 13700 A/µs							
Temperat	ure Sensor	•			•			
R _{ts}	3 %, T _r = 25 (100) °C		1000(1670)		Ω			
Mechanical Data								
m			95		g			
M_s	Mounting torque	2		2,5	Nm			

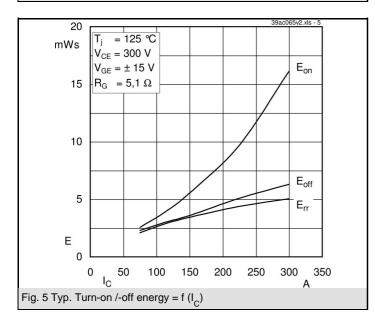


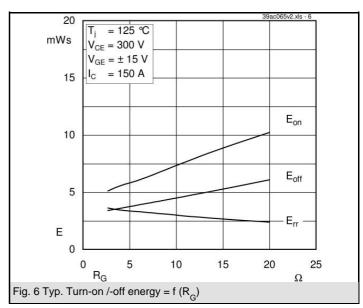


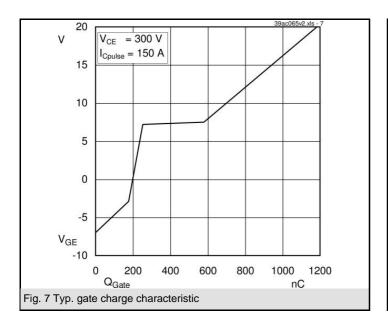


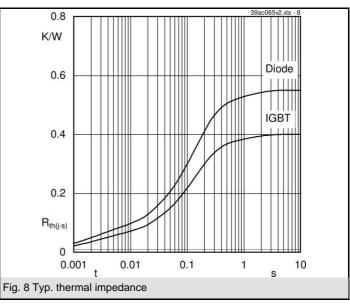


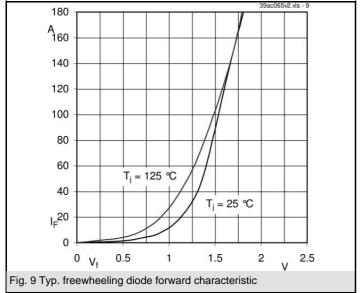


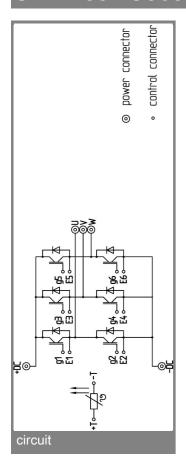


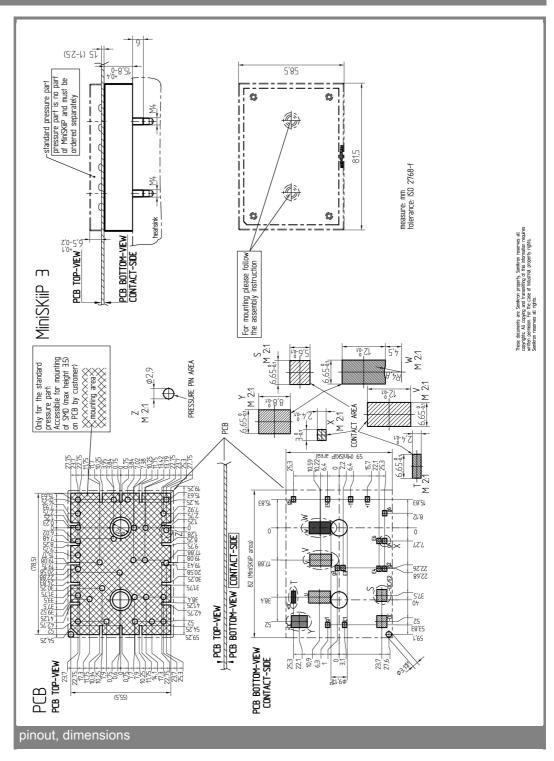












This is an electrostatic discharge sensitive device (ESDS), international standard IEC 60747-1, Chapter IX.

^{*} The specifications of our components may not be considered as an assurance of component characteristics. Components have to be tested for the respective application. Adjustments may be necessary. The use of SEMIKRON products in life support appliances and systems is subject to prior specification and written approval by SEMIKRON. We therefore strongly recommend prior consultation of our personal.